Telemedicine Data Management System

Anuraag Punjabi¹, Sakshi Haswani², Kaushal Singh³, Prashant Kanade⁴

1 Department Of Computer Engineering, VESIT, Mumbai, India

2 Department Of Computer Engineering, VESIT, Mumbai, India

3 Department Of Computer Engineering, VESIT, Mumbai, India

4 Department Of Computer Engineering, VESIT, Mumbai, India

IJASR 2022 VOLUME 5 ISSUE 2 MARCH – APRIL

ISSN: 2581-7876

Abstract: Telemedicine is the use of modern communication and information technologies to deliver therapeutic treatment and data transmission to people who live far away. Telemedicine can be utilized for judgment, remote sensing, and collaborative arrangements in the simultaneous treatment of remote patients. Telemedicine is a term that encompasses telecommunications, medicine, and informatics. The equipment and techniques for obtaining, presenting, storing, and retrieving clinical data are all detailed in the medical systems architecture. The difficulties that different countries face as they develop telemedicine are discussed. Telemedicine applications define technological, political, and professional boundaries. This data management system demonstrates the aforementioned idea.

Keywords: Telemedicine, Tele-consultation, Medical, Medical database, Tele-conferencing, Tele-diagnosis, web-based medical applications

1. Introduction

Telemedicine is the diagnosis and treatment of patients over a long distance using telecommunications technology, providing high-quality healthcare to low-income communities. For more than 40 years, researchers have looked into how contemporary telecommunications and information technology may be used to improve health care.

Telemedicine, also called telehealth in some areas, has gotten a lot of press recently. The practice of medicine at a distance is referred to as telemedicine. Any use of technology to offer medical resources and knowledge is a bigger concept. Diagnose, treat, manage, and teach patients using telemedicine technology, which enables real-time access to specialist advice and patient data irrespective of the patient's or relevant file's location. Fundamentals of telecommunications and internet-working computer systems, communications software, and telecommunications types.

2. Objective

Many physicians may be afraid to serve in rural and physically isolated places due to the scarcity of medical resources. As a result, rural populations will receive less healthcare than city residents. In order to increase the quality of healthcare care and provide extra training opportunities for experts, these locations urgently require the establishment of a telemedicine infrastructure. The objective is to remove all these inconveniences.

This project aims to assist those who lack the financial means to pay for services such as health or dental insurance that the provider accepts. Because 80 percent of the country's main healthcare centers are in metropolitan areas, which account for 30 percent of the population, a large portion of the rural population is suffering.

3. Challenges in the Telemedicine System

A number of important issues face the current generation of telemedicine programs as they mature. It is suggested that the successful resolution of these challenges is critical to the future development of telemedicine as an integral component of the healthcare system. Physicians, institutions, patients, and the general public are all on the table for discussion. Informed speculations are offered based on the concepts of telemedicine and its ability to transcend traditional boundaries of medical treatment via telecommunications in order to generate discussion and provide direction for tackling many potential challenges.

The main objective is to find the big issue with the deployment and development of the system. Telemedicine may necessitate the creation of new laws, legal interpretations, or medical paradigms. However, if these issues are not addressed, they could constitute significant obstacles to the development of optimal telemedicine systems.

Because this generation of telemedicine is still in its infancy, none of these issues have yet reached a critical mass that would compromise the operation of existing telemedicine systems, the bulk of which are extensively subsidized as demonstration projects. Despite the fact that the number and scope of demonstration projects funded in the first generation of telemedicine were limited, the number and scale of second-generation telemedicine systems, as well as the associated monetary and psychological investments, demand immediate and serious consideration. The solutions to the problems highlighted here are critical if these technologies are to mature and become really fundamental parts of our healthcare delivery system.

4. Results

Below Figure 1 is the login screen through which the patient and the doctor can log in to the website. Figure 2 is the sign-up page through which a patient or the doctor can sign up. However, to prevent abuse we decided to keep the patient and doctor sign-up page the same. Later on, the administrator via Google Firebase (Figure 6) can change whether the person signing up is a doctor. If he/she is a doctor then the flag 'isDoctor' can be changed to true. The default value of this flag is false. In case the user forgets the password; it can be reset via the reset page (Figure 3). A mail will come to their respective email addresses requesting to reset the password. After logging in successfully, the user will first see the home page (Figure 4), where they can set up appointments. The user can also upload files. These files are visible only to the patient and to the respective doctor. Hence privacy has been achieved. They can also interact with each other via chat messages and video calls. Lastly, all the patient and doctor's personal details are also saved in the database.

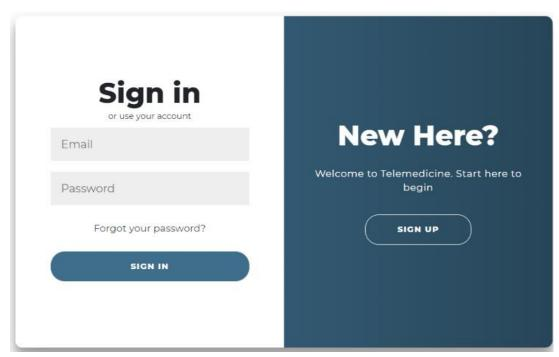


Figure 1. The login page

Welcome	Create Account use your email for registration
Back!	Email
Sign in with your existing account	Password
	SIGN UP

Figure 2. The sign-up page

Reset	Remember
Password	your
Enter your email	password?
Email	- Welcome to Telemedicine. Start here begin
	Degin
RESET	SIGN IN

Fig 3: The password reset page

₽	Telemedicine Applica	tion									
0	Anuraag Punjabi Patient		Home	e							
↑ ⊡	Home My Files		App	pointments						Create Appointmen	
Ø	Chats Video Call		1	With when:	Dute	Time	Status	Cancel	Chet	Video	
0	My Account										
[>	Sign Out										

Fig 4: Homepage for the patient

noreply@telemedicine-6f72a.firebaseapp.com to me =	Thu, Mar 31, 9:01 PM	☆	*	:
Hello,				
Follow this link to reset your telemedicine password for your account.				
https://telemedicine_6172a.firebaseapp.com//auth/action?mode=resetPassword&oobCode=FdAcS8NyAQ99cf0f5L7H6BQcjaKQV-XJh4AnGdUXdBwAAAAF_4JpTYw&apiKey=Alz zCviYGi2A⟨=en	aSyDF9lkWL2cNGtJUjS1	9D7cV	<u>9</u>	
If you didn't ask to reset your password, you can ignore this email.				
Thanks,				
Your Telemedicine team				

Fig 5: Reset password email notification

> users > Cluv10A0U4e1			
telemedicine-6f72a		🕒 users \Xi 🗄	Cluv10A0U4e16itXBWb6Dmozd3V2
- Start collection		+ Add document	+ Start collection
appointments		4iuvUXM6PWh910RzgteZcRCvS3C3	+ Add field
chats		Cluv10A0U4e16itXBWb6Dmozd3V2 >	address: "Red Building Blue Road"
files			dateofbirth: "20/04/1998"
users	>		displayName: null
			email: "2016.anuraag.punjabi@ves.ac.in"
			emailVerified: true
			firstName: "Anuraag"
			insurancecompany: "LIC"
			insuranceid: "00001"
			isDoctor: false
			lastName: "Punjabi"
			photoURL: null
			uid: "Cluv10A0U4e16itXBWb6Dmozd3V2"

Fig 6: Google Firebase - The backend where all the data, files shared, and other confidential data is stored

5. Implementation Details

The objective of this work is to bring the doctors and patients closer. Since that is not possible in many cases, we have developed an application that will do this.

For developing our project, we have used Google Firebase, Google Auth, Angular CLI, and Agora.io SDK. We have made it in Typescript, HTML, JavaScript, and Jasmine.

Our project's block diagram (Figure 7) can be considered as two blocks namely:

- 1. Doctor
- 2. Patient

On both sides, a network connection is required for informational transfer between the patient and the doctor. On the patient's side, the main processing unit involves a medium to send medical data to the doctor. Similarly, on the doctor's side as well a medium is required to receive the data for diagnosis and send back the reports that will be received by the patient. Both sides have a set of user commands to perform certain operations. A camera is also required on both sides to aid a video call. By having fulfilled the requirements, telecommunication can be established between the doctor and patient.

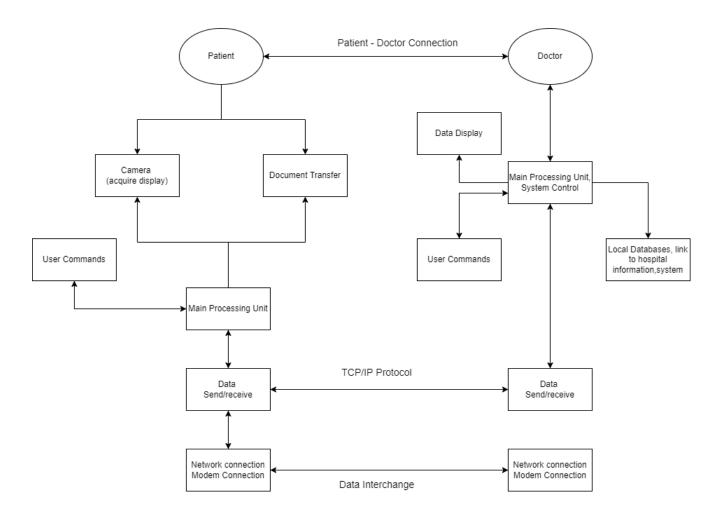


Fig 7: Block Diagram

Below are the modular diagrams of the project. First, the new patient needs to enter the site URL. Then to register as a new patient, he/she needs to click on the register as a patient and fill in all the required details. After that validation of entries will take place. If the entries are valid, the data will be saved and an email will be sent to the patient to activate his/her account. If not, the patient will be required to recheck the details.

After that, if the account gets activated, a message will be sent to the administrator saying that the new patient has been registered. Or else the administrator will be emailed to handle the incomplete account. A welcome mail will be sent to the patient and he/she will be invited to log in to the website.

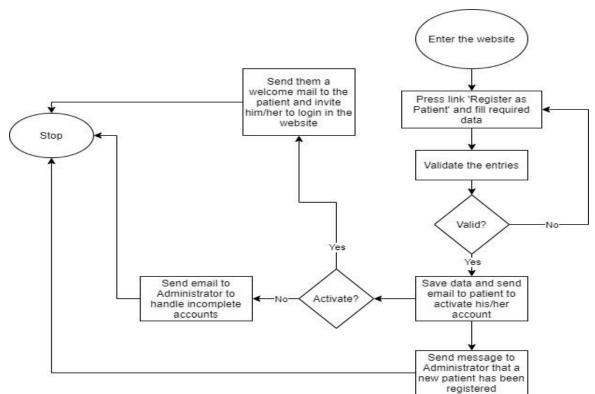


Fig 8: Modular Diagram of the Patient

First, the new doctor needs to enter the site URL. Then to register as a new doctor, he/she needs to click on the register as a doctor and fill in all the required details. After that validation of entries will take place. If the entries are valid, the data will be saved and an email will be sent to the doctor to activate his/her account. If not, the doctor will be required to recheck the details.

After that, if the account gets activated, a message will be sent to the administrator saying that the new doctor has been registered. Else administrators will be emailed to handle the incomplete account.

If the doctor gets approval, he/she will receive a welcome mail and will be invited to the login page of the hospital website. Else if not approved, a rejection message will show up and the data will get deleted.

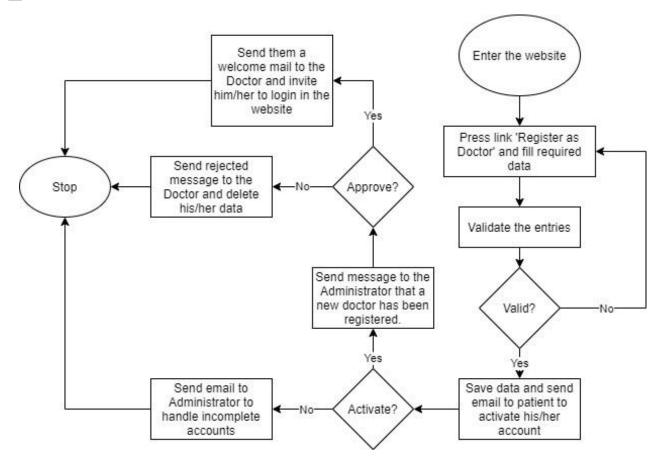


Fig 9: Modular Diagram of the Doctor

6. Methodology Implied

We propose a simultaneous two-way webcam system as well as a file system to enable rural physicians to convey their clients' health information to specialists and participate in face-to-face discourse via teleconsultation. Telediagnosis is comparable to videoconferencing in that the professional makes a diagnosis depending on the info gathered. The expert sends the evaluated results to the rural physician after making the diagnosis. The primary contrast is that telediagnosis requires high-quality data and images for accurate diagnosis, whereas teleconsultation requires a synchronous interactive conference environment.

On both sides, a network connection is required for data interchange between the patient and the doctor. On the patient's side, the main processing unit involves a medium to send medical data to the doctor. Similarly, on the doctor's side as well a medium is required to receive the data for diagnosis and send back the reports that will be received by the patient. Both sides have a set of user commands to perform certain operations. A camera is also required on both sides to aid a video call. By having fulfilled the requirements, telecommunication can be established between the doctor and patient.

Future Scope

During critical times, artificial intelligence-powered technology can be used to deliver automated interactions with patients. When combined with medical data such as symptoms, prescriptions, treatments, doctors, and illnesses, these

AI-based healthcare chatbots can save time. Not only that, but AI applications can improve the diagnosing process' speed and accuracy. 5G is the most important technology. It will enable better network speeds, which might totally revolutionize the telemedicine market. Medical pictures, remote patient monitoring, and virtual meetings will all benefit from this strong network.

7. Conclusion

India, as a developing country, is attempting to provide better healthcare and specialized health services to all of its citizens. A major portion of the population is unable to receive primary healthcare and specialty treatments due to poor organizational and transportation facilities, poverty, and ignorance, and there is a significant imbalance in healthcare distribution between rural and urban areas. Telemedicine can act as a bridge between urban and rural populations, allowing patients in outlying locations to obtain prompt diagnosis and treatment.

References

- Güler, N.F., Übeyli, E.D. 2002. Theory and Applications of Telemedicine. Journal of Medical Systems 6(3):199-220. Fouad, H. 2014. Web-based Database Management to support Telemedicine System. ArXiv, abs/1403.2808.
- 2. Klonoff D. 2009. Using Telemedicine to Improve Outcomes in Diabetes--An Emerging Technology. Journal of diabetes science and technology. 3(4), 624–628
- 3. Ahmed, S., Abdullah, A.B. 2011. Telemedicine in a cloud A review. 2011 IEEE Symposium on Computers & Informatics, 776-781.
- 4. Anker, S.D., Koehler, F., & Abraham, W.T. 2011. Telemedicine and remote management of patients with heart failure. The Lancet, 378, 731-739.
- 5. Larburu Rubio, N., Bults, R. G. A., van Sinderen, M. J., & Hermens, H. J. 2015. Quality-of-Data Management for Telemedicine Systems. Procedia Computer Science. 63. 451-458.
- 6. Takahashi T. 2001 The present and future of telemedicine in Japan. Int J Med Inform. 61(2-3):131-7
- 7. Agarwal N, Jain P, Pathak R, Gupta R. 2020. Telemedicine in India: A tool for transforming health care in the era of COVID-19 pandemic. J Educ Health Promot. 28;9:190.
- 8. Chellaiyan VG, Nirupama AY, Taneja N. 2019. Telemedicine in India: Where do we stand? J Family Med Prim Care. 8(6):1872-1876.
- 9. Perednia DA, Allen A. 1995. Telemedicine Technology and Clinical Applications. JAMA. 273(6):483-488.
- Hjelm N. M. 2005. Benefits and drawbacks of telemedicine. Journal of telemedicine and telecare, 11(2), 60– 70.Ekeland, Anne & Bowes, Alison & Flottorp, Signe. 2010. Effectiveness of Telemedicine: A Systematic Review of Reviews. International journal of medical informatics. 79. 736-71.
- 11. Heinzelmann PJ, Lugn NE, Kvedar JC. 2005. Telemedicine in the future. J Telemed Telecare. 11(8):384-90.
- 12. Waller, M., & Stotler, C. 2018. Telemedicine: a Primer. Current allergy and asthma reports, 18(10), 54.
- 13. Mair, F., & Whitten, P. 2000. Systematic review of studies of patient satisfaction with telemedicine. BMJ (Clinical research ed.), 320(7248), 1517–1520.
- 14. Portnoy, J., Waller, M., & Elliott, T. 2020. Telemedicine in the Era of COVID-19. The journal of allergy and clinical immunology. In practice, 8(5), 1489–1491.
- Pattichis, C. & Kyriacou, Efthyvoulos & Voskarides, Sotos & Pattichis, Marios & Istepanian, R.s.H. & Schizas, Christos. 2002. Wireless Telemedicine Systems: An Overview. Antennas and Propagation Magazine, IEEE. 44. 143 - 153.
- 16. Thrall, J. H., & Boland, G. 1998. Telemedicine in practice. Seminars in nuclear medicine, 28(2), 145–157.
- 17. Combi, C., Pozzani, G., & Pozzi, G. 2016. Telemedicine for Developing Countries. A Survey and Some Design Issues. Applied clinical informatics, 7(4), 1025–1050.
- 18. Eadie, L. H., Seifalian, A. M., & Davidson, B. R. 2003. Telemedicine in surgery. The British journal of surgery, 90(6), 647–658.

- Roine, R., Ohinmaa, A., & Hailey, D. 2001. Assessing telemedicine: a systematic review of the literature. CMAJ : Canadian Medical Association journal = journal de l'Association medicale canadienne, 165(6), 765– 771.
- 20. Bashshur, R., Shannon, G., Krupinski, E., & Grigsby, J. 2011. The taxonomy of telemedicine. Telemedicine journal and e-health : the official journal of the American Telemedicine Association, 17(6), 484–494.